## RH FLEXICAP



Since

## **ABOUT**

Dynamic portfolio allocated across market caps and major asset classes such as Gold according to medium-term macro-economic outlook.

Benchmark-aligned sectoral exposure, flexible in allocating across market caps.

PERFORMANCE					
	1Y	3Y	5Y		

		٠.	٠.	Mar'19	٥.
STRATEGY	30.99%	18.44%	20.05%	19.58%	12.50%
BSE 500 TRI	34.70%	18.06%	18.02%	17.73%	15.46%

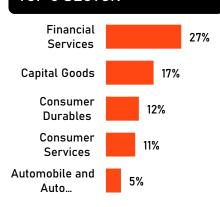
## STRATEGY DETAILS

STRATEGY	RH FC
BENCHMARK	BSE 500 TF
Since Inception of Current Fund Management Team	MAR'19
Since Inception	NOV'12

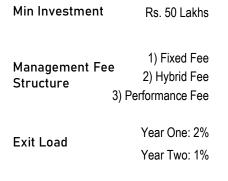
## **TOP 5 HOLDINGS**

SECURITY	WEIGHTS
Trent Ltd.	7.66%
KEI Industries Ltd.	6.00%
ICICI Bank Ltd.	4.76%
Apollo Pipes Ltd.	4.73%
Reliance Industries Ltd.	4.61%

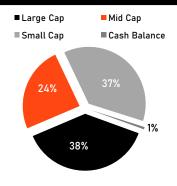
## **TOP 5 SECTOR**



## **SCHEDULE OF CHARGES**



## M-CAP SPLIT

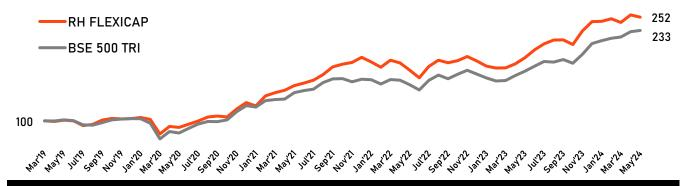


## **RISK RATIOS**

Metrics	Strategy	Benchmark
Standard Deviation	15.35%	15.07%
Beta	0.90	1.00
Sharpe Ratio	1.20	0.92
Treynor Ratio	0.21	0.14

<sup>\*\*</sup>All risk ratios have been calculated since the inception of the current Fund Management Team

## NAV GRAPH OF STRATEGY SINCE INCEPTION OF CURRENT FUND MANAGEMENT TEAM



WEB: PMS.RIGHTHORIZONS.COM

MOB: +(91)-8050593006

# RIGHT HORIZONS PMS



#### RIGHT HORIZONS PMS

RH PMS is a discretionary Portfolio Management Services firm, started operations in 2012, after years of rigorous fundamental & technical research by the Right Horizons Group before inception. Over this period, we have developed an expertise in picking stocks that can do well on a risk-adjusted basis which is also demonstrated in our portfolio performance during volatile market conditions. The Fund Management Team has a combined experience of more than forty years in investment and research and is headed by Mr. Anil Rego, who is a seasoned investor of more than twenty years of investing experience and is supported by CFAs, IIT and IIM graduates.

#### RH FUND HOUSE PHILOSOPHY

"We strive to deliver a superior risk-adjusted return through a robust risk management methodology, using a structured investment process and an in-depth Fundamental and Quantitative Analysis framework."

## RH INVESTMENT PROCESS



#### RH SCREENER

- 3 Year CAGR of Net Sales
- 3 Year Avg ROCE
- Latest D/E
- Operating Profit
- % Pledged Promoter



#### RH SCORE CARD

- EV to EBITDA
- EV to Sales
- TTM P/E
- Total Debt to Equity
- Loans & Advances to BV
- TTM Interest Coverage



#### RH RISK RADAR

- Corporate Governance (Forensic Check)
- Business Moat
- Sectoral Cap
- Stock Level Cap
- Revisit investment thesis when stock falls below the threshold level

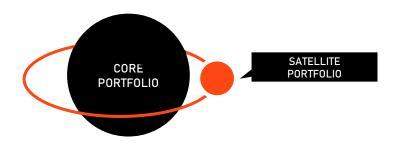


#### **RH PENDULUM**

- Factors directly impacting the company
- Changes in Macro & underlying parameters
- Forward P/E Bands
- Technical Levels -Support and Resistance Levels

### **CORE & SATELLITE PORTFOLIO**

- Core Portfolio: Capital Efficient high growth companies (~80% portfolio allocation)
- Satellite Portfolio: Turnaround stories/ Contrarian bets having a higher margin of safety and greater risk-reward potential (~20% portfolio allocation)



#### DISCLAIMER

This Confidential Document has been prepared by Right Horizons PMS Pvt. Ltd. (hereafter referred to as RHPMPL). The information and opinions contained in this document have been complied or arrived at by RHPMPL from published sources which we believe to be reliable and accurate and in good faith but which, without further investigation, cannot be warranted as to their accuracy, completeness or correctness. All information, opinions and estimates contained in this document should be considered as preliminary & indicative, veracity of which cannot be ascertained without further detailed information availability and analysis.

The information contained in this Document is selective and is subject to updating, expansion, revision, and amendment. While the information provided herein is believed to be accurate and reliable, RHPMPL (nor any of their respective affiliates, subsidiaries, advisors, and agents thereof) does not make any representations or warranties, expressed or implied, as to the accuracy or completeness of such information and data. Nothing contained in this Document is, or shall be relied upon, as a promise or representation by RHPMPL. In furnishing this Document, RHPMPL reserves the right to replace or amend the Document at any time.

This Document may contain statements regarding RHPMPL and or the management's intentions, hopes, beliefs, expectations, or predictions of the future that are forward-looking statements. It is important to note that the actual results could differ materially from those projected